Instructions to create your own Just Giving fund raising page for "The Big Sleep Out"

Here are the instructions for creating your own Just Giving Page to help you raise sponsorship. You will find all the steps and information you need. A "Campaign" has already been created by the charity.

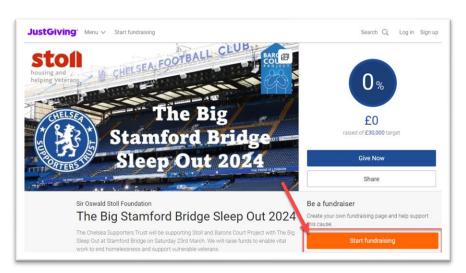
This process shows you how to link your fundraising to it and tailor for your own use. The benefit of this approach is that the money goes straight to the charities without you having to collect it.

(Please note that the campaign is being run by Stoll, but both charities will benefit equally)

Step 1

Click on this link to take you directly to the Sleep Out event on the Just Giving website.

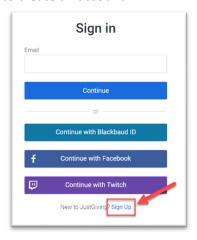
https://www.justgiving.com/campaign/bigstamfordbridgesleepout2024



You will now start the process of creating your own, unique page

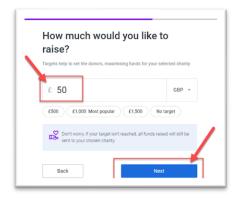
Click on the "Start Fundraising" button.

• If you already have a Just Giving account, Log In with your details, otherwise click "Sign Up" to create an account.

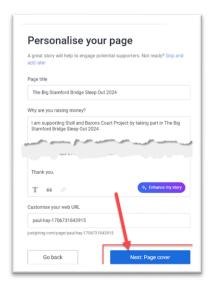


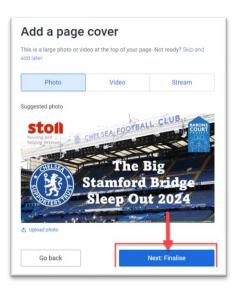
Step 2

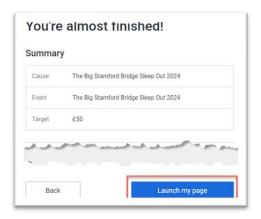
Once signed in, you will be presented with this screen.



• Enter your own fundraising target then click "Next" where you will then have the chance to personalise your webpage.

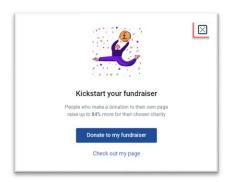






Click "Launch my page"

It will then tell you that your page is ready



Click the "X" on the top right corner to get rid of the notification.

Your Page will be displayed.

That is it!

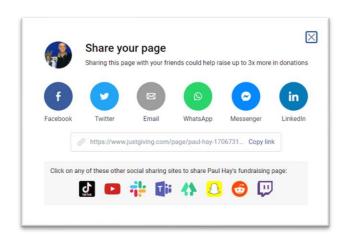
Step3

Everything is now ready for you to share your unique Just Giving page with friends and family, either, by copying the URL at the top of the View page

or Click the "Share" link



And it will give you different ways to share via social media or email.



Good luck and Thank You!

If you have any questions, email events@chelseasupporterstrust.com